


WITH OUR PASSION ALWAYS AT YOUR SERVICE





Demolition Excavation line Material handling Recycling



# About Hammer

Our History

# **Skills and passion that** give rise to history!

In 1970 Mr. Giovanni Modugno began his career as a worker in a small mechanic turnery workshop in Molfetta and, since that year, so much has been done.

After being a factory worker, factory manager and production manager, in 1989 he started with other partners a company of hydraulic demolition breakers, until 2004. In the same year he decides to found, together with his son Valerio, a family company for the design, production and sale of hydraulic breakers, which takes the name of "Hammer".

The values of a family company have allowed Hammer to establish itself on the global market through 10 branches spread across the continents and a capillary network of dealers and authorized workshops throughout the world.



**444** 

# **100% Made in Italy**

Hammer guarantees a 100% Made in Italy product of the highest quality, entirely designed and manufactured in the 8 plants (an area of 30000 m<sup>2</sup>) located in the Industrial Area of Molfetta (BA). Hammer begins with the design, production and sale of small and medium-sized hydraulic breakers, in addition to the sale of multi-brand spare parts.

Then it comes the introduction of the first examples of demolition shears, which paved the way in the field of demolition and recycling; later, Hammer decides to expand the range of hydraulic breakers, up to the FX 15000 model which, with a weight of 14500 kg, becomes the largest hydraulic breaker in the world.

After the huge success achieved in this segment, Hammer introduces the SB series that benefits from the particular monoblock construction. This feature gives the structure a very high resistance to leverage efforts. The breaker is built in one piece and there are no side bolts and diaphragms.

It is the turn, then, of the grapple line, with the GR series with 3 different types of jaws, depending on the needs of the operator.

The demolition segment is then widened with the FP series (static hydraulic crusher for secondary demolition), the FR series (rotary hydraulic crusher for primary and secondary demolition) and the FK series (rotary hydraulic crusher for primary demolition).





# **Research and development**

Our work is based on continuous innovation and research in the 8 factories of Molfetta, where there are:

- an equipped workshop with 65 high-productivity CNC machines;

- the grinding and testing department where we make sure of the absolute correctness of the various components of our products;

- the carpentry department, equipped with 5 latest generation plasma cuttings, 5 robot welding stations and 2 robot stations for assembly;

-the assembly department, where the technical staff, composed of qualified people constantly updated on the new technologies of the sector. assembles the whole Hammer line:

- a large spare parts warehouse that, thanks to the 6 automated modules that develop vertically, allows us to speed up and optimize the assembly of our range and to increase the storage area of 1000 m2.

Moreover, thanks to the Industry investment plan 4.0, we managed to further optimize the production process. The search for new solutions and innovations on existing products consists the basis of our activity to be protagonists in the market and to offer our customers always the best.





















# INDEX

INDEX

# **Product overview** FK Hammer offers the right equipment for every needs ROTATING PULVERIZERS Pages 32-33 MQP SB FX MULTI-QUICK PROCESSORS HYDRAULIC HYDRAULIC BREAKERS BREAKERS Pages 14-15 Pages 16-19 Pages 36-39 DX Χ KSC DRUM EARTH SCRAP CUTTERS DRILLS SHEARS Pages 20-23 Pages 24-27 Pages 44-45 FP FR V STATIC SCREENING ROTATING BUCKET PULVERIZERS PULVERIZERS Pages 28-29 Pages 30-31 Pages 48-49





**FRK** 

DEMOLITION ROTATING PULVERIZERS

Pages 34-35







CONCRETE CRUSHERS

Pages 40-43



GR



Pages 46-47



VMS



MULTISCREENING BUCKET

Pages 50-51

# **Strength and efficiency**

The hydraulic breaker is an equipment of the earth-moving and mining industry, whose components are subjected to high levels of stress, working mostly in difficult situations.

In order to make hydraulic breakers increasingly reliable and to guarantee performance and power, Hammer has introduced the SB and FX lines, obtained thanks to in-depth R&D studies carried out in over 30 years of activity.

For the production of these ranges, the best high-allov steels on the market are used and the best heat treatment techniques developed.

The research and studies carried out have allowed us to obtain important results in terms of the technological and mechanical characteristics of the steels.

At the same time, studies were carried out in collaboration with the main producers of hydraulic seals (Trelleborg, Freudenberg, Nok).

Over the years we have therefore improved the quality of the materials used and the types of the same, so as to adapt them to the right ratio between the variables speed, pressure, temperature, obtaining thus greater durability.



◀◀◀

700 - 14500 KG

SB 70 - 480 KG

# We're always ready for challenges

With ref. to SB and FX series, Hammer Srl, thanks to its experience, has chosen to design and build "nitrogen" breakers in order to obtain a high power distributed over a higher number of blows per minute, thus resisting high counterpressures up to 30 bar.

The breaker is also very compactly structured in order to reduce stress on the excavator arm and ensure greater durability of both the breaker and its components.

• The SB and FX hydraulic breakers can work on any type of excavator and on any single-acting hydraulic system; they are also suitable for hydraulic systems with high back pressure

• Hammer Breakers are equipped with special polyurethane shock absorbers that absorb vibrations, thus protecting the arm of the excavator and also reducing noise emissions, according to the requirements of directive 2000/14 / EC

The models of the SB series are suitable for carriers, mini excavators, miniblades, backhoe loaders, demolition robots. etc., while the FX series is suitable for crawler and wheeled excavators medium and large size

# **Application overview**

	- Duelineire - I			700-170
	Preliminary works	Overburden removal	-	•
F-187-7		Bench, road & ramp leveling Roof, face & rib scaling	_ 0	O
E – I				
Mining	Secondary breaking	Boulder reduction in rock pile	- *	0
& Quarrying	<b>D</b> : 11 1:	Removing blockages at crushing systems		
	Primary rock breaking	Selective rock breaking	- ☆	*
		Blast-free mining		
~	Masonry structures	Brickwork		
2001		Natural stone	0	*
		Autoclaved aerated concrete	_	
	Concrete structures	Lightweight concrete		_
Demolition		Standard concrete	- O	0
& Renovation		Heavyweight concrete	☆	*
	Composite steel	Steel-reinforced concrete		
	& concrete structures	Prestressed concrete	*	0
		Fiber-reinforced concrete		
	Pavements	Asphalt		
		Concrete	<u> </u>	0
		Composite surfaces		Ŭ
	Earthworks	Trenching		
		Pit building	*	0
		Ground excavation	_	
	Tunneling	Tunnel driving		
Construction		Roof, face & rib scaling	*	0
		Floor leveling	_	
	Dredging	Canal deepening & extension		
		Dock deepening & extension	- *	×
	Gardening & Landscaping	Fencing		
		Ground excavation	0	*
		Rock breaking	_	
	Foundation works	Ground leveling	☆	*
	Building construction	Foundation pile driving		*
	Slag recycling	Boulder reduction in slag heap		
	Slag recycling	Removing blockages at crushing systems	- *	0
	Cleaning & debricking	Ladles		
		Converter mouths	- o	
Metallurgical		Kilns	_ •	
Industry				
			$\bigcirc$	*







# BREAK IN A SMART WAY

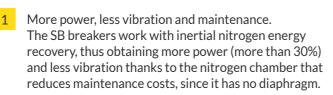
Monoblock hydraulic breaker without tie rods and diaphragm



# EFFICIENCY BECOMES POWER

Hammer Hydraulic Breakers

# **SB** SERIES



# Long lasting of the nitrogen charge.

In the past, energy recovery breakers required frequent nitrogen refills; with the new sealing system and the new compound developed by Freudenberg they are able to guarantee a gas tightness equal to 300% more than in the past.

### 3 Protected tubes.

The tubes are completely protected through the casing and they're suitable for every type of excavation, especially in narrow spaces.

### 4 Silenced body.

The particular design, with a closed box casing as well as the insertion of sound-absorbing material, allowed to reach very low noise levels for a breaker.

5 Double retainer pin.

The tool locking system with double retainer pin allows an adequate and uniform wear of the same and ensures longer maintenance intervals for the whole locking system.

### 6 Monoblock body without tie rods.

The entire SB series benefits from the particular monoblock construction; this feature gives the structure a very high resistance to leverage, during work. The breaker is built in one only piece and it is without tie rods, thus obtaining greater production and less maintenance as a result.

Only two moving parts.

For all types of installations (pressurization). The SB series tolerates high back pressure and it has a wide calibration range of the required oil flow, in order to get the installation easier.

9 The piston moves in a single interchangeable cylinder liner that keeps the main body intact and that is easy to replace in case of necessity.

10 The piston is built with a special geometry such as to keep a constant energy of impact, as well as for reducing breakages in conditions of criticality.

### 11 Visibility and versatility. The models of the SB series, with their tapered shape, provide the operator with an excellent view during the work and allow to operate close to the walls, both in narrow section and with open front.

# **FX** SERIES





Tubes with swivels fully protected from any bad uses and resistant to vibrations in case of lack of nitrogen in the chamber. Regulation of the operating pressure. For the FX series (FX950-15000), it is possible to adjust the working pressure by a manual valve located frontally, on the distribution of the breaker. 3 Anti-dust and underwater work set up You can prevent the entry of dust and water into the breaker by blowing air into the proper hole in the front part of the breaker, with a pressure not less than 10 bar. Automatic hydraulic greasing device (optional, mounted on the breaker). The Beka-Lube automatic lubrication system optimizes the lubrication procedure and reduces maintenance and downtimes Automatic hydraulic greasing device with exclusive Hammer electric control (optional, mounted on the excavator). Innovative electric system with automatic grease distribution, less liable to vibration breakages thanks to its own tank of grease with a capacity of 4 kg or 8 kg, making thus the system cheaper than all the other devices with single cartridges. Manual adjustment of blows. 6 For the FX series (FX950-FX15000), the regulation of the blows is carried out manually by an adjusting valve located on the side of the breaker. Hydraulic system for blank firings. The hydraulic system is a regenerative oil circuit that avoids blank firings when the tool is not in contact with the rock. The piston is built with a special geometry such as to keep a constant energy of impact, as well as for reducing breakages in conditions of criticality. 9 Anti-dust system for tunnels (optional). The anti-dust system consists of the addition of a dustproof seal mounted in the lower bush so to avoid the entering of impurities in the circuit. The breakers of the FX series, thanks to their power and efficiency and to the right ratio between weight and power, are suitable for secondary demolition work, excavations in quarry, work in urban areas, tunnels, pipelines and railway tunnels and, concerning the biggest models, demolitions in open pit mining.

# Hammer Lube

HAMMER LUBE is the result of intense cooperation between the Engineering Departments of Hammer and Meyerlub, both specialists in advanced technology. Hammer Grease is totally different from any other breaker grease or oil.

It is based on special synthetic components, with a strong affinity to metal surfaces due to their "polar" nature. This offers superior lubricating film strength, even in the most adverse operating conditions.

Its physical characteristics perfectly match the Hammer lubricant supply systems (on-board Greasing Stations and Easy-Lub equipment)

### HAMMER GREASE KEEPS ITS PROMISES!

Total protection from friction, wear and scuffing, thanks to the exceptional film strength and metal affinity

Complete and uniform distribution of lubricant on the whole surface, for full protection from wear and seizing

Cost savings: higly efficient and correct lubrication will ensure full protection and dramatically reduce maintenance, spares' and downtime costs. The exclusive and "state of the art" performance of Hammer Grease optimizes lubrication efficiency and signicantly reduces lubricant's overconsumption and relevant costs.

### **CONSIDER THE DIFFERENCE**

A Hammer breaker and rolling bearings or machinery pins are very different engineering components... so are their mechanical and functional lubrication requirements. "Multipurpose" industrial greases are very far from specialist breaker lubricants. Often many so called "breaker greases" are conventional greases with solid lubricants.

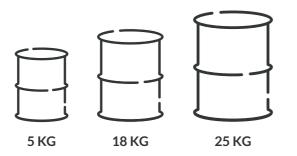
### WHY IS CORRECT LUBRICATION SO IMPORTANT?

A Hammer breaker operates at high frequency under heavy load, which means high thermal and mechanical stress. Inadequate lubricants generate excessive wear and deposits.

### **BREAKER LIFE SPAN, EFFICIENCY, AND RELIABILITY MAY BE SERIOUSLY AFFECTED.**

Proper breaker lubrication is the combination of: Appropriate lubricating system design. Appropriate lubricant structure and composition.

 Perfect tuning between lubricant and application system.











Hammer Lube



# Products **Series**

Discover all our series

# HYDRAULIC BREAKERS WITHOUT TIE RODS 9 models for excavators with operating weight from 0,5 to 12.5 ton Find out more MOIL POINT Suitable for concrete, medium-**Break** hard and not layered rocks. in a smart way **SB55** More power / less vibrations and maintenance Long lasting of the nitrogen charge Protected tubes Silenced body Α Monoblock body without tie rods Double retainer pin Only two moving parts For all types of installations Visibility and versatility В Application **Fields** SERIES Demolition Mining & Quarrying & Renovation

NEW





В

NICAL	Models		SB55	SB70	SB100	SB150	SB200	SB250	Models		SB300	SB400	SB500
ING	Carrier weight	t	0.5-1.4	0.5-1.6	1.2-2.5	1.5-3.8	2.5-5	3-6.5	Carrier weight	t	4.5-8.5	6-10	8-12.5
7	Weight	kg	60	70	100	135	190	240	Weight	kg	300	430	480
	Body height (a)	mm	583	583	666	666	869	869	Body height (a)	mm	904	1135	1135
A	Tool height (b)	mm	200	228	255	255	275	300	Tool height (b)	mm	295	378	431
P	Chisel diameter	mm	40	40	45	48	55	65	Chisel diameter	mm	75	80	90
В	Required oil supply	l/min	15-20	18-23	20-30	22-40	25-55	30-60	Required oil supply	l/min	50-70	75-90	85-110
	Oil hammer pressure	bar	110	110	110	110	130	140	Oil hammer pressure	bar	160	150	150
	Blows per minute	/min	800-1700	800-1750	800-2300	800-2000	900-1900	850-1800	Blows per minute	/min	600-1500	500-1300	600-1200
	Energy per blow	j	250	280	400	580	750	950	Energy per blow	j	1200	1700	2300
Α	Max. Back pressure	bar	30	30	30	30	30	30	Max. Back pressure	bar	30	30	30
	Inner diam. in hose	inch	1/2"	1/2"	1/2"	1/2"	1/2"	1/2"	Inner diam. in hose	inch	3/4"	3/4"	3/4"
	Inner diam. out hose	inch	1/2"	1/2"	1/2"	1/2"	1/2"	1/2"	Inner diam. out hose	inch	3/4"	3/4"	3/4"

# **BLUNT TOOL**

Suitable for reinforced concrete and very compact rocks.

# **PYRAMID TOOL**

Suitable for reinforced concrete and very compact rocks.





**ASPHALT CUTTER** Suitable for cutting asphalt.

### **CHISEL TOOL** Suitable for mediumhard and layered rocks.

# **PILE DRIVER**

Suitable for planting wooden or concrete poles.



### WOOD CUTTER TOOL

Suitable for cutting all types of wood.





Suitable

breaker

Carrier

weight (tons)

**EXCAVATOR** 

**OPTIMAL RANGE** 





SB500

SB400

SB300 SB250

SB200

0 1 2 3 4 5 6 7 8 9 10 11 12 13 14 15

SB150 SB100

SB70

# 0







### \*All illustrations and numerical data in this catalog are purely indicative and subject to change at our discretion and without notice. We therefore reserve the right to modify them with a view to improving and continuously developing our product.



# HAMMER HYDRAULIC BREAKERS

15 models for excavators with operating weight from 8 to 200 ton

# 

◀◀◀

Find out more

& Quarrying

# **Efficiency becomes power**

- Tubes with swivels fully protected
- Adjusting of the operating pressure
- Anti-dust and underwater work set up
- Automatic hydraulic greasing device
- Hydraulic system for blank firings
- Manual adjustment of blows
- Anti-dust system for tunnels





								NEW				
TECHNICAL		Models		FX700	FX950	FX1300	FX1700	FX1900	Models		FX2200	
DRAWING		Carrier weight	t	08-14	10-17	13-19	18-24	22-27	Carrier weight	t	23-31	
	—	Weight	kg	700	950	1200	1650	1850	Weight	kg	2200	Suitable breaker
		Body height (a)	mm	1310	1390	1470	1670	1790	Body height (a)	mm	1840	
FX19UU		Tool height (b)	mm	430	550	560	620	725	Tool height (b)	mm	720	
	4	Chisel diameter	mm	95	115	120	135	140	Chisel diameter	mm	150	
8°0 . 0		Required oil supply	l/min	70-100	90-120	110-140	130-160	140-180	Required oil supply	l/min	165-190	
	_	Oil hammer pressure	bar	160	165	170	180	180	Oil hammer pressure	bar	180	
	В	Blows per minute	/min	600-900	600-900	400-900	400-800	400-800	Blows per minute	/min	400-800	Carrier weight
¥		Energy per blow	j	2000	2600	3200	4200	4700	Energy per blow	j	5400	(tons)  - 0
		Max. Back pressure	bar	25	25	25	25	25	Max. Back pressure	bar	25	
		Inner diam. in hose	inch	3/4"	1"	1"	1"	1"	Inner diam. in hose	inch	1"	All illustratio
		Inner diam. out hose	inch	3/4"	1"	1"	1"	1"	Inner diam. out hose	inch	1" 1/4	our discretion improving an

### PYRAMID TOOL

Suitable for reinforced concrete and very compact rocks.

### COBRA TOOL

Suitable for quarry works, such as primary demolition and reduction of stone blocks.

# CHISEL TOOL

Suitable for mediumhard and layered rocks.



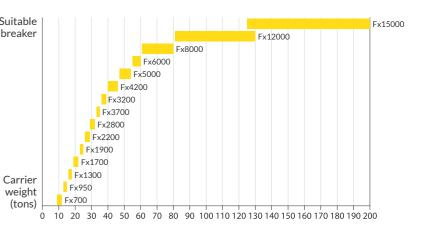
### AUTOMATIC HYDRAULIC GREASING DEVICE

(Optional, mounted on the breaker)

The Beka-Lube automatic lubrication system optimizes the lubrication procedure and reduces maintenance and downtimes.



# **EXCAVATOR OPTIMAL RANGE**



All illustrations and numerical data in this catalog are purely indicative and subject to change at our discretion and without notice. We therefore reserve the right to modify them with a view to improving and continuously developing our product.

# HAMMER HYDRAULIC BREAKERS

15 models for excavators with operating weight from 8 to 200 ton

# Efficiency **becomes power**

- Tubes with swivels fully protected
- Adjusting of the operating pressure
- Anti-dust and underwater work set up
- Automatic hydraulic greasing device
- Hydraulic system for blank firings
- Manual adjustment of blows
- Anti-dust system for tunnels





TECHNICAL

Models		FX2800	FX3200	FX3700	FX4200	FX5000	Models		FX6000	FX8000	FX12000	FX15000
Carrier weight	t	28-38	30-40	35-50	36-55	40-65	Carrier weight	t	45-75	60-110	80-170	100-200
Weight	kg	2900	3200	3700	4400	4850	Weight	kg	5800	7800	12000	14500
Body height (a)	mm	2030	2030	2250	2250	2390	Body height (a)	mm	2390	1840	2030	2030
Tool height (b)	mm	710	710	790	790	700	Tool height (b)	mm	620	720	710	710
Chisel diameter	mm	160	160	180	180	195	Chisel diameter	mm	195	215	255	280
Required oil supply	l/min	180-240	200-260	250-300	270-320	290-350	Required oil supply	l/min	300-380	380-440	480-570	500-600
Oil hammer pressure	bar	180	180	180	190	190	Oil hammer pressure	bar	190	190	190	190
Blows per minute	/min	350-700	300-650	300-650	300-650	250-550	Blows per minute	/min	250-550	200-400	150-300	150-250
Energy per blow	j	8500	9000	9500	12500	16500	Energy per blow	j	18500	23000	28000	35000
Max. Back pressure	bar	25	25	25	25	30	Max. Back pressure	bar	30	30	30	30
Inner diam. in hose	inch	1" 1/4	1" 1/4	1" 1/4	1" 1/4	1" 1/4	Inner diam. in hose	inch	1" 1/4	1" 1/4	1" 1/2	1" 1/2
Inner diam. out hose	inch	1" 1/4	1" 1/4	1" 1/4	1" 1/4	1" 1/4	Inner diam. out hose	inch	1" 1/4	1" 1/4	1" 1/2	1" 1/2

Application

**Fields** 

Mining & Quarrying

FX 12000

 $\blacksquare \blacksquare \blacksquare$ 

FX1300

All illustrations and numerical data in this catalog are purely indicative and subject to change at our discretion and without notice. We therefore reserve the right to modify them with a view to improving and continuously developing our product.

18













# **DRUM CUTTERS** 9 models for excavators with operating weight from 2 to 60 ton



Find out more

# The best suite components for your purpose

DX

**SERIES** 



The cutters with robust spur gearing are driven by high torque motors. In addition, they are equipped with a gear reduction to increase the cutting force.

The optimal selection of drum and pick guarantees high performance for loosening of material and reduces wear.

The best suited components for your task will provide optimum penetration into the rock at low vibration and noise levels.

Underwater operation in up to 25m water depth is no problem thanks to the heavy duty sealing system.

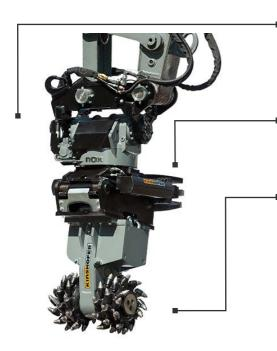
Application **Fields** 





Mining & Quarrying

Demolition & Renovation



# HIGH PROFITABILITY

Robust and low maintenance, precise and profile-true cutting in hard soil and rock, easy reutilization of cut material.

# **GREATER EFFICIENCY**

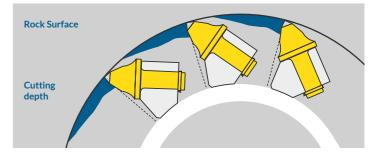
High pick force, extremely high cutting head torque and maximum cutting force due to reduction gear unit.

# MAXIMUM FLEXIBILITY

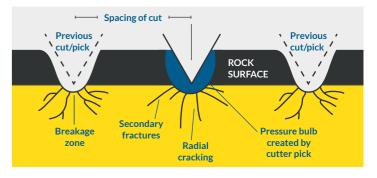
Modular construction, large product range of drums and picks, fast and easy replacing of wear parts.

Models		DX04	DX06	DX08	DX15	DX20
Carrier weight	t	2-4	4-6	6-8	8-15	15-20
Weight	kg	250	250	250	420	850
Nominal Power max	kw	18-22	18-22	18-22	30	45
Flow (min/max)	l/min	30-65	30-65	30-65	70-120	100-190

Models		DX30	DX35	DX45	DX60
Carrier weight	t	20-30	30-35	35-45	45-60
Weight	kg	1400	1460	2550	2800
Nominal Power max	kw	60	90	120	140
Flow (min/max)	l/min	120-210	240-340	250-500	360-550



It is not the performance of the cutter (kW) which is decisive for the cutting operation, but the pick force due to the cutting head torque.



The optimum arrangement of the pick guarantees a high loosening performance and low wear. Thus a smooth cutting reduces vibration on the excavator.





Models

DX04-Excavating

DX04-Demolition

Weight

(ca. kg)

250

250

444

### **DRUM CUTTERS DX DIMENSION**

Models	Diameter drum A	Width drum B	Width shaft C	Cutting depth D	Height complete E	Upper connection F x G	Picks #
	(mm)	(mm)	(mm)	(mm)	(mm)	(mm)	(pcs.)
DX04-Excavating	350	500	90	65	700	320 x 310	2 x 22
DX04-Demolition	350	500	90	65	700	321 x 310	2 x 22
DX04-Profiling	230	500	90	53	690	322 x 310	2 x 43
DX06-Excavating	350	500	90	65	700	323 x 310	2 x 22
DX06-Demolition	350	500	90	65	700	324 x 310	2 x 22
DX06-Profiling	230	500	90	53	690	325 x 310	2 x 43
DX08-Excavating	350	500	90	65	700	326 x 310	2 x 22
DX08-Demolition	350	500	90	65	700	327 x 310	2 x 22
DX08-Profiling	230	500	90	53	690	328 x 310	2 x 43
DX15-Excavating	495	630	135	85	835	405 x 475	2 x 24
DX15-Demolition	495	630	135	85	835	406 x 475	2 x 24
DX15-Profiling	495	680	135	85	835	407 x 475	2 x 30
DX20-Excavating	550	750	145	120	965	530 x 510	2 x 28
DX20-Demolition	550	750	145	120	965	531 x 510	2 x 28
DX20-Profiling	465	655	145	78	923	532 x 510	2 x 38
DX30-Excavating	615	900	170	125	1095	600 x 620	2 x 28
DX30-Demolition	615	900	170	125	1095	601 x 620	2 x 28
DX30-Profiling	615	900	170	125	1095	600 x 650	2 x 28
DX30-Tunneling	615	900	170	125	1095	601 x 650	2 x 28
DX35-Excavating	615	900	170	125	1095	602 x 650	2 x 28
DX35-Demolition	615	900	170	125	1095	603 x 650	2 x 28
DX35-Profiling	615	900	170	125	1095	604 x 650	2 x 28
DX35-Tunneling	615	900	170	125	1095	605 x 650	2 x 28
DX45-Excavating	760	1200	240	135	1345	740 x 780	2 x 32
DX45-Demolition	760	1200	240	135	1345	741 x 780	2 x 32
DX45-Profiling	760	1200	240	135	1345	742 x 780	2 x 28
DX60-Excavating	760	1400	240	135	1345	743 x 780	2 x 40
DX60-Demolition	760	1400	240	135	1345	744 x 780	2 x 40
DX60-Profiling	760	1400	240	135	1345	745 x 780	2 x 60

### STANDARD DRUM VERSIONS

Benefit from the variety of drums available in different strengths for all kinds of operations. Special drum versions are available on request.



**EXCAVATING DRUM** For cutting soft to medium-hard rock. With select pick for maximum productivity and loosening performance.



### For shaping and leveling soft to medium hard rocks. Higher density of pick for clean surfaces at reduced vibration.

### **DEMOLITION DRUM**

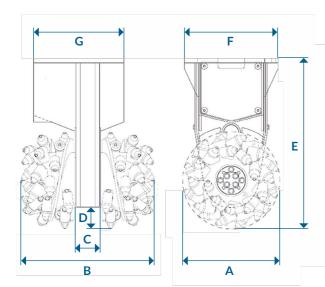
For cutting medium-hard to hard rock and concrete. High running smoothness and reduced vibration due to wear protected spiral sheet.

Torque*	Cutting force	Nominal power	Flow min max.	Rotations per minute	Operating weight
(Nm)	(N)	(kW)	(I/min)	(@ l/min)	(t)
2330	13320	18	30 - 65	71@30/150@65	2 - 4
2330	13320	18	31-65	71@30/150@65	2 - 4
2330	20260	18	32 - 65	71@30/150@65	2 - 4
2800	16000	18	40 - 65	77@40/130@65	4 - 6
2800	16000	18	41-65	77@40/130@65	4 - 6
2800	24350	18	42 - 65	77@40/130@65	4 - 6
3900	22290	22	50 - 65	63@50/82@65	5 - 8
3900	22290	22	51-65	63@50/82@65	5 - 8
3900	33920	22	52 - 65	63@50/82@65	5 - 8
5500	27160	30	80 - 120	81@80/122@120	9 - 14
5500	27160	30	81 - 120	81@80/122@120	9 - 14
5500	27160	30	82 - 120	81@80/122@120	9 - 14
9900	36000	45	120 - 190	67@120/106@190	12 - 20
9900	36000	45	121 - 190	67@120/106@190	12 - 20

DX04-Profiling	250	2330	20260	18	32 - 65	71@30/150@65	2 - 4
DX06-Excavating	250	2800	16000	18	40 - 65	77@40/130@65	4 - 6
DX06-Demolition	250	2800	16000	18	41-65	77@40/130@65	4 - 6
DX06-Profiling	250	2800	24350	18	42 - 65	77@40/130@65	4 - 6
DX08-Excavating	250	3900	22290	22	50 - 65	63@50/82@65	5 - 8
DX08-Demolition	250	3900	22290	22	51-65	63@50/82@65	5 - 8
DX08-Profiling	250	3900	33920	22	52 - 65	63@50/82@65	5 - 8
DX15-Excavating	420	5500	27160	30	80 - 120	81@80/122@120	9 - 14
DX15-Demolition	420	5500	27160	30	81 - 120	81@80/122@120	9 - 14
DX15-Profiling	420	5500	27160	30	82 - 120	81@80/122@120	9 - 14
DX20-Excavating	850	9900	36000	45	120 - 190	67@120/106@190	12 - 20
DX20-Demolition	850	9900	36000	45	121 - 190	67@120/106@190	12 - 20
DX20-Profiling	850	9900	42580	45	122 - 190	67@120/106@190	12 - 20
DX30-Excavating	1400	14000	45530	60	140 - 210	57@140/86@210	18 - 30
DX30-Demolition	1400	14000	45530	60	141 - 210	57@140/86@210	18 - 30
DX30-Profiling	1400	14000	45530	60	142 - 210	57@140/86@210	18 - 30
DX30-Tunneling	1400	14000	45530	60	143 - 210	57@140/86@210	18 - 30
DX35-Excavating	1460	24100	78380	90	240 - 340	55@240/78@340	25 - 35
DX35-Demolition	1460	24100	78380	90	241 - 340	55@240/78@340	25 - 35
DX35-Profiling	1460	24100	78380	90	242 - 340	55@240/78@340	25 - 35
DX35-Tunneling	1460	24100	78380	90	243 - 340	55@240/78@340	25 - 35
DX45-Excavating	2550	36100	95000	120	300 - 500	48@310/77@500	30 - 45
DX45-Demolition	2550	36100	95000	120	301 - 500	48@310/77@500	30 - 45
DX45-Profiling	2550	36100	95000	120	302 - 500	48@310/77@500	30 - 45
DX60-Excavating	2800	43500	114470	140	360 - 555	45@360/70@550	40 - 60
DX60-Demolition	2800	43500	114470	140	360 - 555	45@360/70@550	40 - 60
DX60-Profiling	2800	43500	114470	140	360 - 555	45@360/70@550	40 - 60
						* * * 0	

\* at 35 MPa (350 bar)

All illustrations and numerical data in this catalog are purely indicative and subject to change at our discretion and without notice. We therefore reserve the right to modify them with a view to improving and continuously developing our product.







Find out more

### PICK VERSIONS

The specific selection of the pick for the required operation guarantees an optimun loosening performance and low wear.



### STANDARD PICK:

For soft to medium-hard rocks. (Asphalt, argillite)



### **HEAVY DUTY PICK:** For medium-hard to very hard rocks. (Limestone, concrete)



WEAR-PROTECTED PICK: For very abrasive rocks. (Sandstone, furnace gravel)



WOOD PICK: For wood applications. (Tree stumps)

# <section-header><section-header><section-header><section-header><section-header><section-header><section-header><section-header><section-header>

Application Fields



Mining & Quarrying Demolition & Renovation

Models		X1500	X2000	X2500	X3000	X3500	X4500	X5500	Models		X7000	X8000	X12000	X15000	X20000	X25000
Carrier weight	t	1-2	1-2.5	1.5-3	2-4	2.5-4.5	3-5	4.5-6	Carrier weight	t	5-7	6-8	8-13	10-15	13-20	15-22
Unit Weight	kg	46	47	48	71	73	75	108	Unit Weight	kg	112	116	172	173	268	269
Torque range	Nm	511-1.496	539-2.190	830-2.847	959-2.877	1.205-3.614	1.574-4.721	1.685-5.477	Torque range	Nm	2.133-6.931	2.717-8.152	3.998-11.995	5.024-15.071	13.043-19.564	16.503-24.755
Oil pressure range	bar	70-205	70-240	70-240	80-240	80-240	80-240	80-260	Oil pressure range	bar	80-260	80-240	80-240	80-240	160-240	160-240
Oil flow range	l/min	20-45	25-57	27-65	27-75	40-85	50-95	40-115	Oil flow range	l/min	60-135	70-150	80-170	80-170	80-170	80-170
Speed range	giri/min	44-98	43-99	36-87	36-100	42-90	40-77	30-87	Speed range	giri/min	36-81	33-70	25-54	20-43	16-33	12-26
Unit height	mm	585	585	585	665	665	665	780	Unit height	mm	780	780	930	930	1130	1130
Unit diameter	mm	200	200	200	244	244	244	269	Unit diameter	mm	269	269	290	290	345	345
Augers		S4	S4	S4	S4	S4	S4	S5	Augers		S5	S5	S6	S6	S6	S6
Augers diameter	mm	100-400	100-450	100-500	100-600	100-750	100-900	150-750	Augers diameter	mm	150-900	150-1.2	150-1	150-1.2	150.01.02	150-1.5

\*All illustrations and numerical data in this catalog are purely indicative and subject to change at our discretion and without notice. We therefore reserve the right to modify them with a view to improving and continuously developing our product.

SERIES







SMALL MIXER BOWL

BIG MIXER BOWL



LOG-SPLITTER







# EARTH DRILLS

 $13\,models$  for excavators with operating weight from  $1\,\mbox{to}\,22\,\mbox{ton}$ 

# Drilling has no limits!

- Forged hood ears.
- Epicyclic gearbox.
- High quality hydraulic motors.
- Non-dislodgement shaft.

Application Fields

 $\blacksquare \blacksquare \blacksquare$ 



Mining & Quarrying Demolition & Renovation

# AUGERS S4

SERIES

Х

Auger - S4 - 100mm Tungsten - Length 1200mm
Auger - S4 - 150mm Tungsten - Length 1200mm
Auger - S4 - 200mm Tungsten - Length 1200mm
Auger - S4 - 225mm Tungsten - Length 1200mm
Auger - S4 - 250mm Tungsten - Length 1200mm
Auger - S4 - 300mm Tungsten - Length 1200mm
Auger - S4 - 350mm Tungsten - Length 1200mm
Auger - S4 - 400mm Tungsten - Length 1200mm
Auger - S4 - 450mm Tungsten - Length 1200mm
Auger - S4 - 500mm Tungsten - Length 1200mm
Auger - S4 - 600mm Tungsten - Length 1200mm
Auger - S4 - 750mm Tungsten - Length 1200mm
Auger - S4 - 800mm Tungsten - Length 1200mm
Auger - S4 - 900mm Tungsten - Length - 1200mm

# AUGERS S5

Auger S5 - 150mm - Tungsten - Length 1500mm
Auger S5 - 200mm - Tungsten - Length 1500mm
Auger S5 - 225mm - Tungsten - Length 1500mm
Auger S5 - 250mm - Tungsten - Length 1500mm
Auger S5 - 300mm - Tungsten - Length 1500mm
Auger S5 - 350mm - Tungsten - Length 1500mm
Auger S5 - 400mm - Tungsten - Length 1500mm
Auger S5 - 450mm - Tungsten - Length 1500mm
Auger S5 - 500mm - Tungsten - Length 1500mm
Auger S5 - 600mm - Tungsten - Length 1500mm
Auger S5 - 750mm - Tungsten - Length 1500mm
Auger S5 - 800mm - Tungsten - Length 1500mm
Auger S5 - 900mm - Tungsten - Length 1500mm
Auger S5 - 1000mm - Tungsten - Length 1500mm

2000

eth Deill

\*All illustrations and numerical data in this catalog are purely indicative and subject to change at our discretion and without notice. We therefore reserve the right to modify them with a view to improving and continuously developing our product.

# AUGERS S6

Auger - S6 - 150mm - Tungsten - Length 1875mm
Auger - S6 - 200mm - Tungsten - Length 1875mm
Auger - S6 - 225mm - Tungsten - Length 1875mm
Auger - S6 - 250mm - Tungsten - Length 1875mm
Auger - S6 - 300mm - Tungsten - Length 1875mm
Auger - S6 - 350mm - Tungsten - Length 1875mm
Auger - S6 - 400mm - Tungsten - Length 1875mm
Auger - S6 - 450mm - Tungsten - Length 1875mm
Auger - S6 - 500mm - Tungsten - Length 1875mm
Auger - S6 - 600mm - Tungsten - Length 1875mm
Auger - S6 - 750mm - Tungsten - Length 1875mm
Auger - S6 - 800mm - Tungsten - Length 1875mm
Auger - S6 - 900mm - Tungsten - Length 1875mm
Auger - S6 - 1000mm - Tungsten - Length 1875mm
Auger - S6 - 1200mm - Tungsten - Length 1875mm
Auger - S6 - 1500mm - Tungsten - Length 1875mm











# **EXTENSIONS for S4**

Extension - S4 - Length 500mm Extension - S4 - Length 1000mm

# **EXTENSIONS** for S5

- Extension S5 Length 1000mm
- Extension S5 Length 1500mm
- Extension S5 Length 2000mm
- Extension S5 Length 2500mm

# **EXTENSIONS for S6**

- Extension S6 Length 1000mm
- Extension S6 Length 1500mm
- Extension S6 Length 2000mm
- Extension S6 Length 2500mm
- Extension S6 Length 3000mm

# STATIC PULVERIZERS

6 models for excavators with operating weight from 3 to 40 ton





# **First quality** secondary demolition

- Replaceable wear plates
- Cylinder fully protected from possible debris during demolition
- Wear parts are replaceable on site
- Speed valve \*optional
- Designed and built to achieve high crushing force

**DESIGNED FOR** SECONDARY DEMOLITION, HAMMER STATIC PULVERIZERS CAN BOTH **BREAK UP REINFORCED** CONCRETE STRUCTURES AND SEPARATE THE STEEL.

ALL THE PARTS THAT MOSTLY UNDERGO WEARING ARE EASILY REPLACEABLE



Application **Fields** 

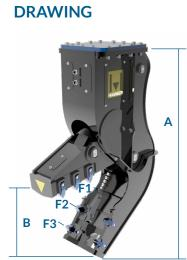
Mining

& Quarrying



SERIES

**TECHNICAL** 



ModelsFP05FP10FP16FP22ModelsFP26FP26FP32Carrier weightt3-88-1313-2216-25Carrier weightt20-3233-40Weightkg36090014502150Weightkg26502950Excavator oil flow capacity/min20-7070-110140-200200-250Excavator oil flow capacity/min200-300220-300Excavator working pressurebar250280300300Excavator working pressurebar300300Amm1280165021002500Amm27002800Bmm400520680850Bmm875940Steel blade lengthmm160160200200Steel blade lengthmm300300F1t90115165180F1t200245F2t40507085F2t85110F3t253560F3t7085Ø Maxmm25253040Ø Maxmm4050										
Weightkg36090014502150Weightkg26502950Excavator oil flow capacity//min20-7070-110140-200200-250Excavator oil flow capacity//min200-300220-300Excavator working pressurebar250280300300Excavator working pressurebar300300Amm1280165021002500Amm27002800Bmm400520680850Bmm875940Steel blade lengthmm160160200200Steel blade lengthmm300300F1t90115165180F1t200245F2t40507085F2t85110F3t25355560F3t7085	Models		FP05	FP10	FP16	FP22	Models		FP26	FP32
Excavator oil flow capacityI/min20-7070-110140-200200-250Excavator oil flow capacityI/min200-300220-300Excavator working pressurebar250280300300Excavator working pressurebar300300Amm1280165021002500Amm27002800Bmm400520680850Bmm875940Steel blade lengthmm160160200200Steel blade lengthmm300300F1t90115165180F1t200245F2t40507085F2t85110F3t253560F3t7085	Carrier weight	t	3-8	8-13	13-22	16-25	Carrier weight	t	20-32	33-40
Excavator working pressurebar250280300300Excavator working pressurebar300300Amm1280165021002500Amm27002800Bmm400520680850Bmm875940Steel blade lengthmm160160200200Steel blade lengthmm300300F1t90115165180F1t200245F2t40507085F2t85110F3t25355560F3t7085	Weight	kg	360	900	1450	2150	Weight	kg	2650	2950
Amm1280165021002500Amm27002800Bmm400520680850Bmm875940Steel blade lengthmm160160200200Steel blade lengthmm300300F1t90115165180F1t200245F2t40507085F2t85110F3t25355560F3t7085	Excavator oil flow capacity	l/min	20-70	70-110	140-200	200-250	Excavator oil flow capacity	l/min	200-300	220-300
Bmm400520680850Bmm875940Steel blade lengthmm160160200200Steel blade lengthmm300300F1t90115165180F1t200245F2t40507085F2t85110F3t25355560F3t7085	Excavator working pressure	bar	250	280	300	300	Excavator working pressure	bar	300	300
Steel blade lengthmm160160200200Steel blade lengthmm300300F1t90115165180F1t200245F2t40507085F2t85110F3t25355560F3t7085	Α	mm	1280	1650	2100	2500	A	mm	2700	2800
F1t90115165180F1t200245F2t40507085F2t85110F3t25355560F3t7085	В	mm	400	520	680	850	В	mm	875	940
F2t40507085F2t85110F3t25355560F3t7085	Steel blade length	mm	160	160	200	200	Steel blade length	mm	300	300
F3 t 25 35 55 60 F3 t 70 85	F1	t	90	115	165	180	F1	t	200	245
	F2	t	40	50	70	85	F2	t	85	110
Ø Max mm 25 25 30 40 Ø Max mm 40 50	F3	t	25	35	55	60	F3	t	70	85
	Ø Max	mm	25	25	30	40	Ø Max	mm	40	50

All illustrations and numerical data in this catalog are purely indicative and subject to change at our discretion and without notice. We therefore reserve the right to modify them with a view to improving and continuously developing our product.

### PRESSURE UP TO 300 BAR

# SPEED VALVE











# **ROTATING PULVERIZERS**

**No limits** 

on the rotating motor

(from model FR15 up)

to achieve more power

Designed and built

**SERIES** 

Cylinder fully protected from

Rotation 360°

to demolition

Integrated "relief" valve to avoid pressure peaks

Double balls slewing ring (from model FR15 up) Double motor for extra power and precision

Excellent speed/power to weight ratio

possible debris during demolition

8 models for excavators with operating weight from 1,5 to 32 ton

# Find out more

◀◀◀

THE ROTARY PULVERIZERS OF THE **NEW FR SERIES HAVE BEEN DEVELOPED** FOR PRIMARY AND SECONDARY DEMOLITION. THE JAWS ARE **DESIGNED FOR EACH** APPLICATION AREA.

### ALL THE PARTS THAT MOSTLY UNDERGO WEARING ARE EASILY REPLACEABLE



Application **Fields** 



FR12

14-18

1450

110-160

300

360°

20-25

70

1850

680

200

180

110

57

35

Mining & Quarrying

t

kg

0

l/min

bar

mm

mm

mm

t

t

t

mm

Demolition & Renovation

**FR15** 

16-22

1700

140-200

300

360°

20-30

70

1950

710

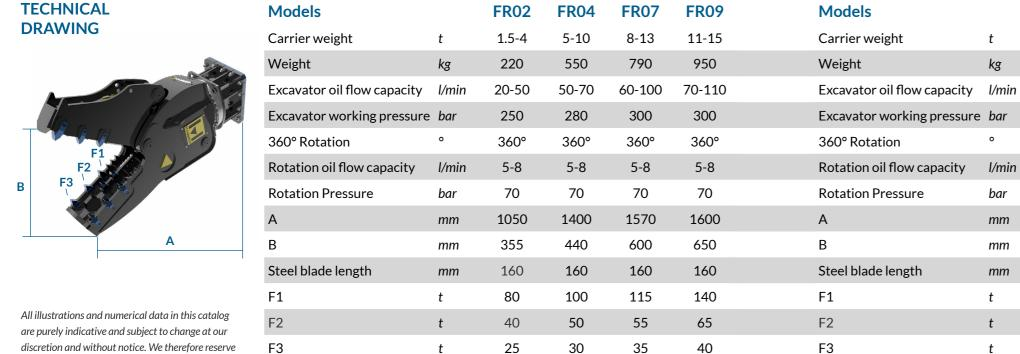
200

195

120

65

40



20

mm

20

25

25

Ø Max

discretion and without notice. We therefore reserve the right to modify them with a view to improving and continuously developing our product.

Ø Max

### PRESSURE UP TO 300 BAR

### SPEED VALVE (optional from model FR15 up)













FR21	FR26
18-27	24-32
2050	2500
180-230	200-300
300	300
360°	360°
20-30	20-30
70	70
2200	2300
800	920
200	200
234	250
135	140
80	85
45	50



# **ROTATING PULVERIZERS**

7 models for excavators with operating weight from 5 to 32 ton



Find out more

# The right shape for the primary demolition

- Rotation 360°
- Integrated "relief" valve to avoid pressure peaks on the rotating motor
- Double motor for extra power and precision (from model FK16 up)
- Double balls slewing ring (from model fk16 up)
- Excellent speed/power to weight ratio
- Cylinder fully protected from possible debris during demolition

# Application **Fields**



mm

40

45



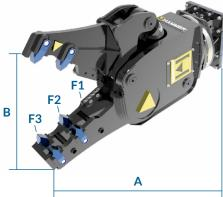
	Models		FK05	FK08	FK10	FK13	Models		FK16	FK22	FK27
	Carrier weight	t	5-10	8-13	11-15	14-18	Carrier weight	t	16-22	18-27	24-32
	Weight	kg	450	750	950	1450	Weight	kg	1700	2100	2500
	Excavator oil flow capacity	l/min	50-70	60-100	70-110	110-160	Excavator oil flow capacity	l/min	140-200	180-230	200-300
	Excavator working pressure	bar	250	260	260	300	Excavator working pressure	bar	300	300	300
	360° Rotation	0	360°	360°	360°	360°	360° Rotation	0	360°	360°	360°
	Rotation oil flow capacity	l/min	5-8	5-8	5-8	20-25	Rotation oil flow capacity	l/min	20-30	20-30	20-30
	Rotation Pressure	bar	70	70	70	70	Rotation Pressure	bar	70	70	70
	A	mm	1350	1520	1640	1850	А	mm	2000	2400	2600
-	В	mm	460	600	670	720	В	mm	760	900	980
	Steel blade length	mm	160	160	160	200	Steel blade length	mm	200	200	200
	F1	t	100	115	140	180	F1	t	195	234	250
	F2	t	50	55	65	110	F2	t	120	135	140
nd	F3	t	30	35	40	57	F3	t	65	80	85

35

Ø Max







All illustrations and numerical data in this catalog are purely indicative and subject to change at our discretion and without notice. We therefore reserve the right to modify them with a view to improving an continuously developing our product.

Ø Max

mm

20

25

25

### ALL THE PARTS THAT MOSTLY

# WEARING ARE EASILY

UNDERGO

REPLACEABLE

### PRESSURE UP TO 300 BAR

### SPEED VALVE (optional from model FR15 up)







2 ) 00 0 )

50



# DEMOLITION ROTATING PULVERIZERS

8 models for excavators with operating weight from 6 to 55 ton

**Designed to last!** 

an excellent rotation and high power

pressure peaks on the rotating motor

Integrated "relief" valve to avoid

Double balls slewing ring (from model FRK17 up) Designed and built to achieve

high crushing force

FRK



**OF THE NEW FRK SERIES** 

HAVE BEEN DEVELOPED

THE ROTARY

PULVERIZERS

FOR PRIMARY

AND SECONDARY DEMOLITION.

Application

**Fields** 

### ALL THE PARTS THAT MOSTLY UNDERGO WEARING ARE EASILY REPLACEABLE

- Excellent speed/power to weight ratio
- Cylinder fully protected from
- Plates designed to achieve an excellent crushing force

### PRESSURE UP TO 350 BAR

# (optional from model FRK17 up)





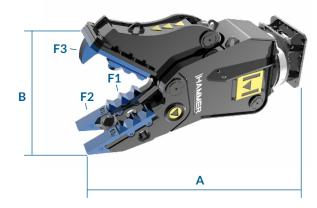
Mining & Quarrying

Demolition & Renovation

# **TECHNICAL** DRAWING

SERIES

Double motors for



All illustrations and numerical data in this catalog are purely indicative and subject to change at our discretion and without notice. We therefore reserve the right to modify them with a view to improving and continuously developing our product.

Models		FRK07	FRK10	Models		FRK13	FRK17	FRK21	FRK26	FRK32	FRK42
Carrier weight	t	6-13	9-17	Carrier weight	t	12-20	14-23	16-27	20-32	26-40	32-55
Weight	kg	780	1000	Weight	kg	1400	1650	2000	2400	3300	4200
Excavator oil flow capacity	l/min	60-100	70-110	Excavator oil flow capacity	l/min	110-160	140-200	180-230	200-300	300-350	350-400
Excavator working pressure	bar	320	320	Excavator working pressure	e bar	350	350	350	350	350	350
360° Rotation	0	360°	360°	360° Rotation	0	360°	360°	360°	360°	360°	360°
Rotation oil flow capacity	l/min	20-40	20-40	Rotation oil flow capacity	l/min	30-60	40-60	40-60	40-60	40-60	40-60
Rotation Pressure	bar	100	100	<b>Rotation Pressure</b>	bar	140	140	140	140	140	140
A	mm	1580	1620	А	mm	1900	2000	2100	2300	2500	2700
В	mm	575	605	В	mm	685	710	780	900	1000	1120
Steel blade length	mm	160	160	Steel blade length	mm	200	200	200	200	200	200
F1	t	130	150	F1	t	190	195	220	250	370	505
F2	t	65	70	F2	t	120	120	120	140	225	285
F3	t	40	45	F3	t	60	65	70	85	125	146
Ø Max	mm	30	30	Ø Max	mm	40	40	50	55	60	65

possible debris during demolition

SPEED VALVE

















# MULTI-QUICK PROCESSORS

4 models for excavators with operating weight from 18 to 65 ton

# **Demolition**, cutting and crushing in a single tool

Used for cutting and crushing concrete with steel reinforcement and for cutting steel structures, the multi-quick Hammer processor with DemaPower and DemaLink has been developed for primary and secondary demolition. It has 6 jaw options: combi, demolition, pulverizer, steel, tank and universal jaws

# **MQP** SERIES



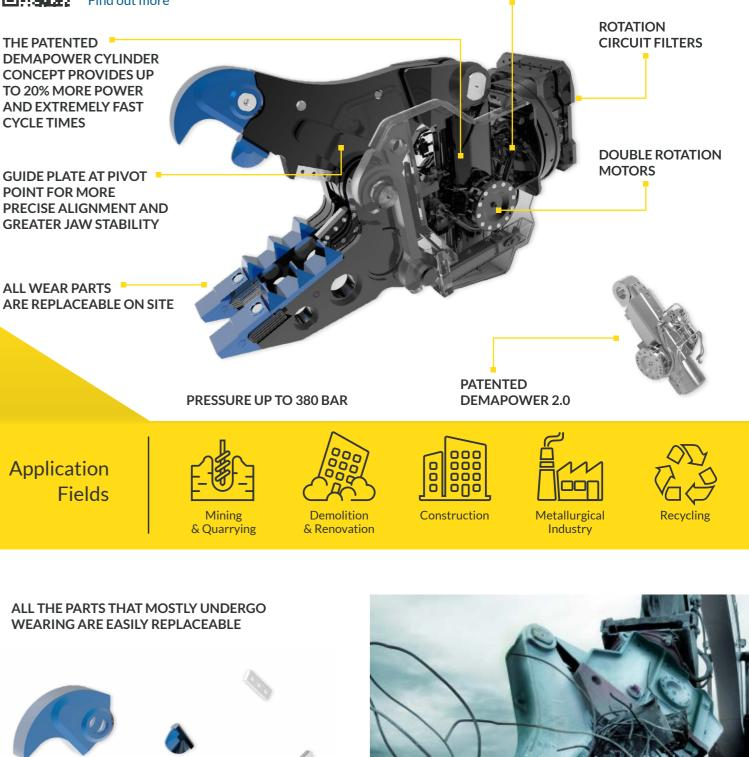
- The patented DemaPower cylinder provides up to 20% more power and reduces cycle times to under 5 seconds.
- Rotation circuit filters.
- Rotation frame with additional oil passage.
- Double rotation motors for extra rotation power.
- Guide plate at pivot point for more precise alignment and greater jaw stability.
- Replaceable teeth and cutting blades.
- Bearing points designed for optimum load handling and for a reduced wearing.
- Replacing of the jaws on site in less than 10 minutes, thanks to DemaLink system.

# WEARING ARE EASILY REPLACEABLE





◀◀◀



### ROTATION WITH ADDITIONAL OIL PASSAGE



# 

All illustrations and numerical data in this catalog are purely indicative and subject to change at our discretion and without notice. We therefore reserve the right to modify them with a view to improving and continuously developing our product.

Models		MQP-25-Y	MQP-30-Y	MQP-45-Y	MQP-60-Y
Carrier weight	t	18-25	22-35	32-50	45-65
Weight	kg	1130	1400	1740	2350
Excavator oil flow capacity	l/min	1095	1205	1330	1450
Excavator working pressure	bar	640	720	720	880
Depth	mm	1130	1190	1290	1485
Open/close cycle	sec	1.5/2.3	2.0/2.3	2.0/2.9	2.0/2.8



# MQP-25-C MQP-30-C MQP-45-C MQP-60-C

Weight (complete force with yoke)	kg	1960	2600	3200	4600
Weight (upper & lower jaws)	kg	830	1200	1460	2250
Closing force*	kN	735	880	1175	1370
Jaw opening	mm	785	875	990	1150
Width lower jaw	mm	375	440	450	480
Width upper jaw	mm	90	100	100	100
Height	mm	1940	2155	2360	2600
Jaw depth	mm	810	920	975	1050

Models - D -

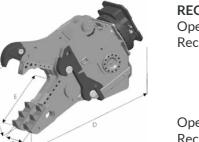
Models - C -

# MQP-25-D MQP-30-D MQP-45-D MQP-60-D

Weight (complete force with yoke)	kg	1950	2450	3150	4375
Weight (upper & lower jaws)	kg	820	1050	1410	2025
Closing force*	kN	785	930	1225	1420
Jaw opening	mm	785	870	990	1175
Width lower jaw	mm	470	470	515	550
Width upper jaw	mm	90	100	100	100
Height	mm	1980	2160	2355	2600
Jaw depth	mm	810	900	960	1090



**MQP WITH COMBI JAWS** 



# **REQUIREMENTS OF EXCAVATOR**

Operating pressure (open/close): Recommended pump capacity (open/close): MQP-25 MQP-30 MQP-45 MQP-60 Operating pressure (rotation): Recommended pump capacity (rotation):

max. 35 MPa (350 bar)

120 - 200 l/min 150 - 250 l/min 200 - 300 l/min 300 - 400 l/min max. 14 MPa (140 bar) 40 - 60 l/min

	V	1	0	d	e

# els - P -

$W eight \ ({\rm complete \ force \ with \ yoke})$	kg
Weight (upper & lower jaws)	kg
Closing force*	kN
Jaw opening	mm
Width lower jaw	mm
Width upper jaw	mm
Height	mm
Jaw depth	mm



Models - S -		MQP-25-S	MQP-30-S	MQP-45-S	MQP-60-S
Weight (complete force with yoke)	kg	1900	2375	3015	4400
Weight (upper & lower jaws)	kg	770	975	1275	2050
Closing force*	kN	2695	3040	3825	4315
Jaw opening	mm	370	410	465	540
Width lower jaw	mm	320	355	375	410
Width upper jaw	mm	100	120	120	120
Height	mm	1750	1910	2105	2355
Jaw depth	mm	560	600	700	750



Weight (complete force with yoke)	kg
Weight (upper & lower jaws)	kg
Closing force*	kN
Jaw opening	mm
Width lower jaw	mm
Width upper jaw	mm
Height	mm

# Models - U -

Jaw depth

Μ

mm

Weight (complete force with yoke)	kg
Weight (upper & lower jaws)	kg
Closing force*	kN
Jaw opening	mm
Width lower jaw	mm
Width upper jaw	mm
Height	mm
Jaw depth	mm

38

MQP-25-P	MQP-30-P	MQP-45-P	MQP-60-P
1990	2500	3250	4650
860	1100	1510	2200
735	880	1175	1370
790	880	980	1150
400	470	515	560
325	350	400	450
1980	2165	2355	2620
810	830	945	1050

MQP-25-T	MQP-30-T	MQP-45-T	MQP-60-T
2050	2560	3160	4325
900	1160	1420	1975
2650	3235	4170	5930
330	335	390	400
265	305	305	355
100	120	120	150
1910	2070	2260	2415
570	575	630	660

1QP-25-U	MQP-30-U	MQP-45-U	MQP-60-U
/	2575	3090	/
/	1175	1350	/
/	980	1325	/
/	590	690	/
/	500	525	/
/	280	310	/
/	2040	2210	/
/	7900	830	/

# 2-CYLINDER CONCRETE CRUSHERS

11 models for excavators with operating weight from 1 to 80 ton





# Not even the hardest job can withstand the MCK!

- Double motors for an excellent rotation and high power (MCK20 up).
- Double balls slewing ring (MCK20 up).
- Jaws highly resistant.
- High cutting power.
- Cylinder fully protected from possible debris during demolition.

MCK SERIES





**F** JAW - CRUSHER APPLIES TO MCK03/06

Application **Fields** 



Mining & Quarrying

Demolition & Renovation

		NEW								
Models		МСК01	МСК03-А	MCK06-A	MCK03-F	MCK06-F	Models		MCK03-S	MCK06-
Carrier weight	t	1-4	3-9	7-15	3-9	7-15	Carrier weight	t	3-9	7-15
Weight	kg	175	300	650	300	650	Weight	kg	300	650
Closing force	t**	38	50	60	50	60	Closing force	t**	50	60
Jaw opening	mm	390	400	680	400	680	Jaw opening	mm	225	375
Jaw depth	mm	400	430	600	430	600	Jaw depth	mm	430	600
Width upper jaw	mm	50	40	45	40	45	Width upper jaw	mm	40	45
Height	mm	900	1150	1500	1150	1500	Height	mm	1220	1680
Length of cutting blades	mm	100	100	200	100	200	Length of cutting blades	mm	100	200
Opening/Closing Pmax	bar*	220	260	320	260	320	Opening/Closing Pmax	bar*	260	320
Flow	l/min	20-50	30-50	70-120	30-50	70-120	Flow	l/min	30-50	70-120
Rotation Pmax	bar	120	100	100	100	100	Rotation Pmax	bar	100	100
Flow	l/min	10-25	10-30	10-30	10-30	10-30	Flow	l/min	10-30	10-30
Back pressure max.	bar	-	-	-	-	-	Back pressure max.	bar	-	-
Cycle time Opening/Closing	sec	1.8/2.5	1.8/2.5	2.2/3.0	1.8/2.5	2.2/3.0	Cycle time Opening/Closing	sec	1.8/2.5	2.2/3.0

APPLIES TO MCK 03/06/10





**S** JAW-SHEAR-**APPLIES TO MCK03/06** 





### A JAW

All illustrations and numerical data in this catalog are purely indicative and subject to change at our discretion and without notice.

We therefore reserve the right to modify them with a view to improving and continuously developing our product.

# 2-CYLINDER CONCRETE CRUSHERS

11 models for excavators with operating weight from 1 to 80 ton





# Not even the hardest job can withstand the MCK!

- Double motors for an excellent rotation and high power (MCK20 up).
- Double balls slewing ring (MCK20 up).
- Jaws highly resistant.
- High cutting power.
- Cylinder fully protected from possible debris during demolition.

MCK SERIES



**USED FOR CUTTING** AND CRUSHING CONCRETE WITH STEEL **REINFORCEMENT AND** FOR CUTTING STEEL STRUCTURES. THE HAMMER DEMAPOWER **CONCRETE CRUSHER** HAS BEEN DEVELOPED FOR PRIMARY AND SECONDARY DEMOLITION.

Application **Fields** 





Mining & Quarrying

Demolition & Renovation

				NEW							
Models		MCK10-A	MCK15-A	MCK15-L	MCK20-A	MCK25-A	MCK35-A	Models		MCK45-A	MCK60-A
Carrier weight	t	10-17	14-20	14-20	18-25	20-35	25-45	Carrier weight	t	35-55	50-70
Weight	kg	1200	1400	1400	2000	2425	3250	Weight	kg	4200	5300
Closing force	t**	70	68	68	84	96	108	Closing force	t**	124	144
Jaw opening	mm	780	825	854	1000	1150	1360	Jaw opening	mm	1500	1600
Jaw depth	mm	690	780	780	865	935	1335	Jaw depth	mm	1135	1235
Width upper jaw	mm	50	55	55	60	70	80	Width upper jaw	mm	90	100
Height	mm	1800	1980	1980	2195	2390	2545	Height	mm	2845	2995
Length of cutting blades	mm	200	200	200	200	250	300	Length of cutting blades	mm	300	300
Opening/Closing Pmax	bar*	320	320	320	320	320	320	Opening/Closing Pmax	bar*	320	320
Flow	l/min	90-150	110-170	110-170	150-250	200-300	250-350	Flow	l/min	300-500	400-600
Rotation Pmax	bar	140	140	140	140	140	140	Rotation Pmax	bar	140	140
Flow	l/min	40-60	40-60	40-60	40-60	40-60	40-60	Flow	l/min	40-60	40-60
Back pressure max.	bar	-	-	-	-	-	-	Back pressure max.	bar	-	-
Cycle time Opening/Closing	sec	2.4/3.1	2.3/3.0	2.3/3.0	2.3/3.0	2.5/3.4	3.3/3.6	Cycle time Opening/Closing	sec	3.2/3.4	2.8/3.9

**APPLIES TO MCK 10 UP TO MCK 75** 

OPTIONAL MCK10-A: crusher shroud kit MCK10-F



L JAW-WOOD CUTTER **APPLIES TO MCK15** 

 Hydraulic system fully protected by the frame Perfect jaws geometry ensure that blades remain sharp longer Wearing jaws and blades easily replaceable on site • Customized jaws are available for every customers need \*optional









# **MCK75-A**

60-80
6300
160
1750
1350
100
3225
400
320
500-700
200
60
10**
2.8/3.8



# **A** JAW

All illustrations and numerical data in this catalog are purely indicative and subject to change at our discretion and without notice.

We therefore reserve the right to modify them with a view to improving and continuously developing our product.

# 2-CYLINDER CONCRETE CRUSHERS

11 models for excavators with operating weight from 1 to 80 ton

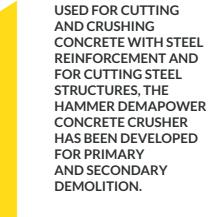


 $\mathbf{444}$ 

# Not even the hardest job can withstand the MCK!

- Double motors for an excellent rotation and high power (MCK20 up).
- Double balls slewing ring (MCK20 up).
- Jaws highly resistant.
- High cutting power.
- Cylinder fully protected from possible debris during demolition.

MCK SERIES





Application **Fields** 





Mining & Quarrying

Demolition & Renovation

Models		МСК10-С	MCK15-C	МСК20-С	MCK25-C	MCK35-C	MCK45-C	Models		MCK60-C	MCK75-C
Carrier weight	t	10-17	14-20	18-25	20-35	25-45	35-55	Carrier weight	t	50-70	60-80
Weight	kg	1200	1400	2100	2425	3300	4320	Weight	kg	5440	6300
Closing force	t**	70	68	84	96	108	124	Closing force	t**	144	160
Jaw opening	mm	780	825	1000	1150	1360	1500	Jaw opening	mm	1600	1700
Jaw depth	mm	690	780	865	935	1335	1135	Jaw depth	mm	1235	1350
Width upper jaw	mm	50	55	60	70	80	90	Width upper jaw	mm	100	100
Height	mm	1800	1980	2195	2390	2545	2845	Height	mm	2995	3225
Length of cutting blades	mm	200	200	200	250	300	300	Length of cutting blades	mm	300	400
Opening/Closing Pmax	bar*	320	320	320	320	320	320	Opening/Closing Pmax	bar*	320	320
Flow	l/min	90-150	110-170	150-250	200-300	250-350	300-500	Flow	l/min	400-600	500-700
Rotation Pmax	bar	140	140	140	140	140	140	Rotation Pmax	bar	140	200
Flow	l/min	40-60	40-60	40-60	40-60	40-60	40-60	Flow	l/min	40-60	60
Back pressure max.	bar	-	-	-	-	-	-	Back pressure max.	bar	-	10**
Cycle time Opening/Closing	sec	2.4/3.1	2.3/3.0	2.3/3.0	2.5/3.4	3.3/3.6	3.2/3.4	Cycle time Opening/Closing	sec	2.8/3.9	2.8/3.8

APPLIES TO MCK 15/20/25/ETC

 Hydraulic system fully protected by the frame Perfect jaws geometry ensure that blades remain sharp longer Wearing jaws and blades easily replaceable on site • Customized jaws are available for every customers need \*optional











### **C** JAW

All illustrations and numerical data in this catalog are purely indicative and subject to change at our discretion and without notice.

We therefore reserve the right to modify them with a view to improving and continuously developing our product.

# HYDRAULIC SCRAP SHEARS

5 models for excavators with operating weight from 5 to 55 ton

# Scraps are running out of time...

- Extremely high cutting power and optimal performance/weight ratio.
- Double motors for an excellent rotation and high power.
- Cylinder fully protected from possible debris during demolition.
- Body and jaws made of wear resitent steel.
- Double balls slewing ring (from model KSC22 up).
- Strong jaw guiding system.

KSC

SERIES

 Blades made of indexable steel 4 or 8 times.



Find out more



OPTIONAL

Application Fields

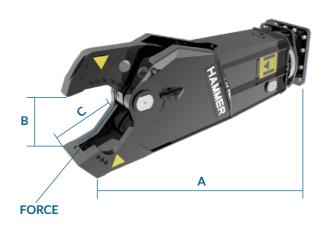


Demolitic

Demolitio
& Renovation

	Models		KSC06	KSC11	KSC22	KSC32	KSC42	KSC52
$\sim$	Excavator weight - stick mounting	t	5-12	10-20	14-28	20-35	32-55	45-65
$\mathbf{r}$	Excavator weight - boom mounting	t	3-8	7-14	12-21	20-30	25-40	35-55
	Weight	kg	480	1100	2150	3100	4100	5000
	Excavator oil flow capacity	l/min	70-100	150-200	150-250	200-300	300-400	350-450
	Excavator working pressure	bar	250	280	320	320	350	350
	360° rotation	0	360°	360°	360°	360°	360°	360°
	Rotation oil flow capacity	l/min	20-30	20-30	40-60	40-60	40-60	40-60
	Rotation Pressure	bar	80	140	140	140	140	140
	A	mm	1880	2210	2570	2720	3050	3400
	В	mm	350	430	490	570	620	660
	С	mm	348	480	470	490	540	585
	Cutting Force**	kn	2750	3800	4650	6300	7550	9550
	Ø Max	mm	30	45	70	90	100	110
		mm	25	35	60	80	90	100
	—	mm	6	10	15	20	22	25
	I	mm	100	200	300	400	450	500
	I	mm	70	140	200	260	280	310

TECHNICAL DRAWING



\*All illustrations and numerical data in this catalog are purely indicative and subject to change at our discretion and without notice. We therefore reserve the right to modify them with a view to improving and continuously developing our product.

# ALL THE PARTS THAT MOSTLY UNDERGO WEARING ARE EASILY REPLACEABLE

# SPEED VALVE (OPTIONAL \*FROM MODEL KSC22 UP)

- Optimized pin stops
- Repleaceable tip
- Specific design
- Use of more performing materials
- Rotation 360°

# ENHANCED ROTATION SYSTEM (DOUBLE MOTOR WITH FILTER)

### PRESSURE UP TO 350 BAR





# MULTI-PURPOSE GRABS

8 models for excavators with operating weight from 1 to 45 ton

**Grab up everything!** 



THE NEW MULTI PURPOSE GRABS **OF GR SERIES ARE DESIGNED** 

FOR HANDLING,

RECYCLING

AND SMALL

DEMOLITIONS.

**~~** 

00000

HAMMER

.

.



**GR + STANDARD JAWS** 

**HIGH CLOSING FORCE** 

Mining & Quarrying

Application **Fields** 

Demolition & Renovation

SERIES

Replaceable wear plates.

debris during demolition.

(GR15-GR45) \*Optional. This kit can only be purchased

at the moment of the order. It is not possible to add this kit after the product installation.

• Wear blades (400hb).

Robust and fully integrated rotation.

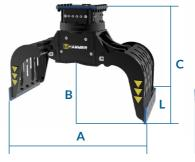
Cylinder fully protected from possible

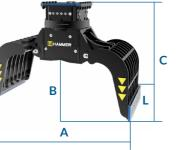
 Opening/Closing lock valve \*optional. Kit for two hydraulic lines system

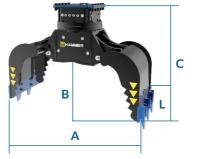
Relief valve for hydraulic rotation.

		NEW							NEW
Models		GR10	GR15	<b>GR25</b>	<b>GR45</b>	<b>GR75</b>	GR100	GR150	GR220
Carrier weight	t	1-3	1.5-4	4-7	5-12	7-16	13-19	17-30	22-45
Weight + Standard Jaw	kg	93	145	240	480	700	1000	1500	/
Weight + Demolition Jaw	kg	/	155	310	560	980	1380	2080	/
Weight + Teeth Jaw	kg	/	155	245	480	710	1000	1510	/
Excavator oil flow capacity	l/min	14	15	20	25	45	50	75	/
Excavator working pressure	bar	200	200	250	250	250	300	300	/
360° Rotation	0	360°	360°	360°	360°	360°	360°	360°	/
Rotation oil flow capacity	l/min	8-16	10-20	10-20	15-25	15-25	40-60	40-60	/
Rotation Pressure	bar	80	80	80	80	80	80	80	/
A	mm	700	925	1170	1500	1635	1780	1950	/
В	mm	270	300	370	470	520	570	675	/
С	mm	680	700	825	1045	1130	1225	1550	/
L	mm	300	400	500	600	700	800	1020	/

**TECHNICAL** DRAWING







\*All illustrations and numerical data in this catalog are purely indicative and subject to change at our discretion and without notice. We therefore reserve the right to modify them with a view to improving and continuously developing our product.



ALL THE PARTS THAT MOSTLY UNDERGO WEARING ARE EASILY REPLACEABLE



AVAILABLE WITH 3 DIFFERENT TYPES OF JAWS



**GR + DEMOLITION JAWS** 



**GR + TEETH JAWS** 





# SCREENING BUCKET

4 models for excavators with operating weight from 3 to 14 ton

# **Recycle and save!**



- Shaft system All knives are made of hb400. Different shaft configurations realized upon request
- Patented shaft replacement system Thanks to the patented system, it is possible to replace shafts rapidly and modify the sieved material size, without intervening on transmission.





# OPTIONAL

**~~** 

- DC teeth DTE teeth.
- Flow-reversal valve kit

this valve enables to make the hydraulic flow bi-directional and use the screening bucket even with machines having a mono-directional system.

Flowrate reducers

Flowrate reducers. advised for machines with oilflow higher than 70 l/min.

Application **Fields** 





& Quarrying

Demolition & Renovation

TECHNICAL	Models
DRAWING	Carrier weigh
	Weight
0	Weight w/o C
	А
D	В
c D	С
	D

Models		V400	V600	Models		V1000	V1200
Carrier weight	t	3-5	5-7.5	Carrier weight	t	7.5-10	10-14
Weight	kg	430	600	Weight	kg	1000	1410
Weight w/o Coupler	kg	240	310	Weight w/o Coupler	kg	520	750
A	mm	900	900	А	mm	1000	1200
В	mm	800	940	В	mm	1050	1100
С	mm	660	795	С	mm	930	1070
D	mm	570	710	D	mm	850	990
Thickness diameter	mm	0/20-0/35	0/20-0/35	Thickness diameter	mm	0/20-0/35	0/20-0/35
Oil flowrate	l/min	40-70	40-70	Oil flowrate	l/min	60-90	80-130
Shafts	N.	2	3	Shafts	N.	3	3
Allowed max capacity	I	125	195	Allowed max capacity	I	320	440

\*All illustrations and numerical data in this catalog are purely indicative and subject to change at our discretion and without notice. We therefore reserve the right to modify them with a view to improving and continuously developing our product.

SERIES















# MULTISCREENING BUCKET

5 models for excavators with operating weight from 5 to 35 ton





# **Recycle and save!**

# HB400 Drums

the drums can afford high work rates thanks to their highly resistant material that extends their useful life.

 Automatic screening system The new rotary double drum concept with hydraulic control from the cab allows to select the material size, from 25 to 60 mm (1 - 2,4 in) and up to 65 mm (2,5 in) for the vms20-vms30, without stopping the work cycle.

**VMS** SERIES

**TECHNICAL** DRAWING

Operating load

# **OPTIONAL**

- DC Teeth and DTE Teeth
- 6-Way solenoid valve kit
- It allows both the rotating and the hydraulic sliding movements of the sieves on machines with single and double-effect line.

control kit with magnets to easily put it inside the cab.

Application **Fields** 






Mining & Quarrying

Demolition & Renovation

		Models		VMS7	VMS10	Models		VMS14	VMS20	VMS30
		Carrier weight	t	5-7.5	7.5-10	Carrier weight	t	10-14	14-25	25-35
		Weight	kg	570	750	Weight	kg	1100	2235	4990
		Weight w/o Coupler	kg	372	434	Weight w/o Coupler	kg	640	1092	2300
1	Т	A	mm	800	900	А	mm	1000	1250	1800
		В	mm	1200	1400	В	mm	1550	1800	2300
	с	С	mm	930	1000	С	mm	1120	1500	1950
		D	mm	650	760	D	mm	870	1124	1550
		Thickness diameter Min.	mm	25	25	Thickness diameter Min.	mm	25	25	25
		Thickness diameter Max.	mm	60	60	Thickness diameter Max.	mm	60	65	65
		Oil flowrate Min.	l/min	15	15	Oil flowrate Min.	l/min	30	30	30
		Oil flowrate Max.	l/min	80	80	Oil flowrate Max.	l/min	150	150	150
		Pressure.	bar	350	350	Pressure.	bar	350	350	350
		Allowed max capacity	I	180	290	Allowed max capacity	I	420	980	2390

\*All illustrations and numerical data in this catalog are purely indicative and subject to change at our discretion and without notice. We therefore reserve the right to modify them with a view to improving and continuously developing our product.











Construction





VM530
-------





# **17 COMPANIES AND 8 BRANDS**






















# WITH OUR PASSION ALWAYS AT YOUR SERVICE



Via Oleifici dell'Italia Meridionale, Lotto G1 Z.I.

70056, Molfetta BA, Italy

info@hammereurope.com

T. 080.337.53.17

Catalog Version 5